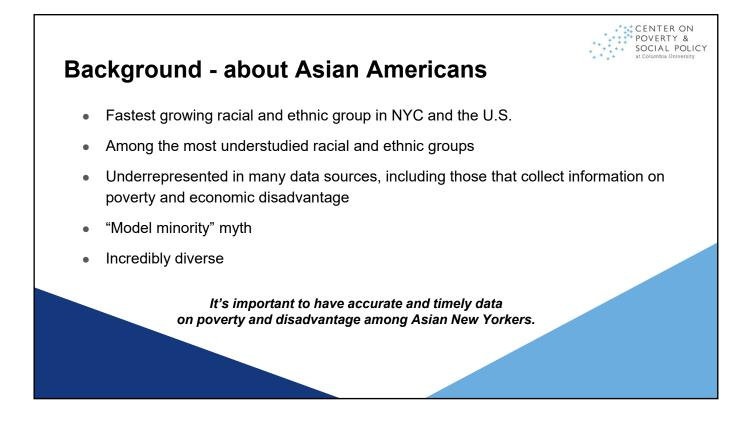
Spotlight on Asian New Yorkers: Experiences of Poverty, Disadvantage, and Discrimination

Xiaofang Liu, Survey Coordinator, Poverty Tracker Studies



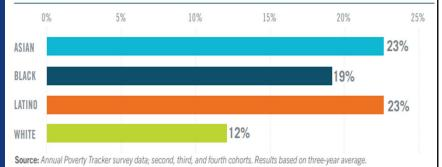
Poverty Tracker's Oversample of Asian New Yorkers

- In 2020, PT began to survey in Mandarin and recruited an over-sample of Asian New Yorkers
- Increased the representativeness of Asian New Yorkers
- The only source of longitudinal information on poverty (SPM) and other forms of disadvantages among Asian New Yorkers
- Language limitation: Asian New Yorkers being interviewed in English, Mandarin, or Spanish

Poverty

- 1-in-4 lived in poverty
- 8% higher than city level
- Similar to Black and Latino New Yorkers
- Double % of white New Yorkers





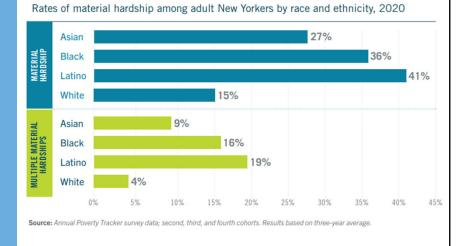


CENTER ON POVERTY & SOCIAL POLICY

CENTER ON POVERTY & SOCIAL POLICY

Material Hardship

- More than 1/4 faced material • hardship
- In-line with city level
- Double % of White New Yorkers
- Lower than what might be expected >> additional research is needed





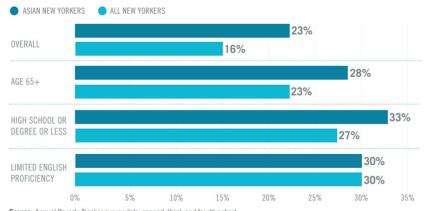
CENTER ON SOCIAL POLICY

CENTER ON POVERTY & SOCIAL POLICY

Vulnerable Subgroups

- Aged 65 or older
- with a high school degree ٠ or less
- with limited English ٠ proficiency



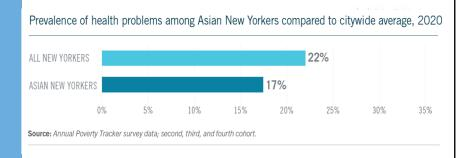


Source: Annual Poverty Tracker survey data; second, third, and fourth cohort.

POWERED BY THE ROBIN HOOD **POVERTY** TRACKER

Health & Well-being

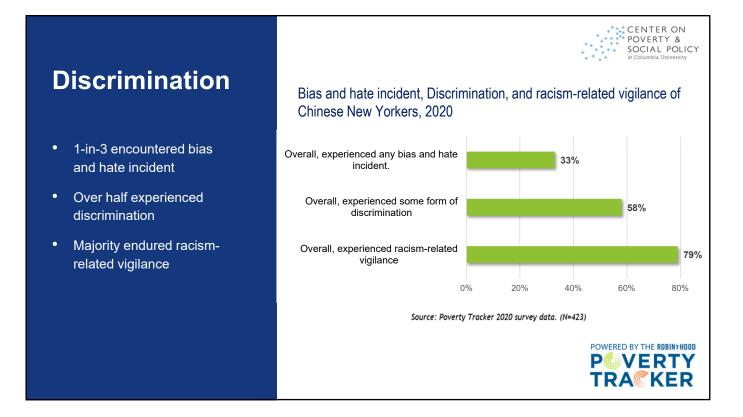
- Less health problems
- Higher serious psychological distress
- Lowest life rating



Prevalence of serious psychological distress and average life rating overall and among Asian New Yorkers, 2020

	PREVALENCE OF SERIOUS PSYCHOLOGICAL DISTRESS	AVERAGE LIFE SATISFACTION RATING
All New Yorkers	11%	6.58
Asian New Yorkers	14%	6.07

Source: Annual Poverty Tracker survey data; second, third, and fourth cohort.





Implications

- Greater attention to the experiences of Asian New Yorkers facing economic disadvantage
- "Double pandemic" is likely to have serious negative impacts
- Policies and culturally/linguistically supportive programs serving these vulnerable populations are essential
- Asian Americans need to be sufficiently represented in all data sources used to make policy-related decisions

Thank you

Questions about this research? Contact:

Xiaofang Liu, Study Coordinator, Poverty Tracker Study xl2761@columbia.edu

Qin Gao, Professor of Social Policy and Social Work qin.gao@columbia.edu

Acknowledgments

- We thank Robin Hood for funding the Poverty Tracker, which provided data for this study.
- We are grateful to the feedback and support from members of the Poverty Tracker research team, particularly Tingyi Cao, Sophie Collyer, Irwin Garfinkel, Suchen Huang, Sonia Huq, Xuan Jia, Yajun Jia, Dani Lin, Lin Mao, Matthew Maury, Kathryn Neckerman, Schuyler Ross, Ao Shen, Julien Teitler, Jane Waldfogel, Christopher Wimer, and Xinyu Xia.

Links to relevant reports:

- <u>The State of Poverty and</u> <u>Disadvantage in New York</u> <u>City</u>
- Double Pandemic: Discrimination Experiences of New Yorkers of Chinese Descent During COVID-19

Web: povertycenter.columbia.edu Email: cpsp@columbia.edu Twitter: @cpsppoverty

Join our emailing list for policy analysis updates and information about upcoming policy seminars.